





Installation: hazardous areas - Zone 1 / 2 (Gases)

Classification: Group II - Category 2G













REFERENCE STANDARDS

HEI EHENGE GIANDANDO	
Directive 2014/34/EU	
EXECUTION	⊚ II 2 G Ex d IIC T6
RULES OF COMPLIANCE	EN 50014: 1997 + A1 and A2; EN 50018:2000 + A1
EC Type-Examination Certificate	CESI 05 ATEX 005
PROTECTION DEGREE	IP66
AMBIENT TEMPERATURE	-20°C ÷ +55°C
OTHER AVAILABLE CERTIFICATES	EAC: TC RU C-IT.F608.B. 01324 (-60°C ÷ +60°C)
	RUSSIAN MARINE CERTIFICATE (RMRS): 19.02551.280

Mechanical characteristics

Haft	nylon shock proof insulating
Contacts	elastic phosphor bronze, suitable for fastening on tank tails 8-11 mm
Contact support	brass
Cable entry	marine brass gland
Earthing cable	external diameter 8-11mm (NOT SUPPLIED)

APPLICATIONS

IT 25... earthing clamps is used to connect tankers to ground during loading and unloading operations.

Connecting the clamp to tank tail, the grounding circuits is automatically closed.





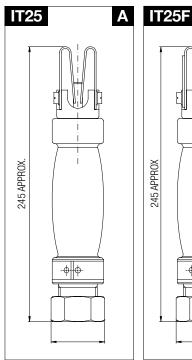


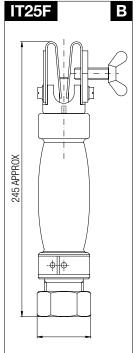
IT25.

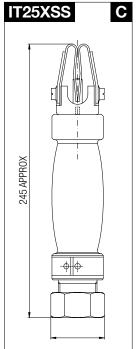
Technical Features

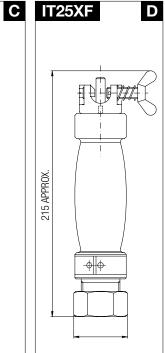
ТҮРЕ	TYPE OF CONNECTION DESCRIPTION	WEIGHT [Kg]	DETAIL
IT25	NORMAL SPRING CLAMPING	0,7	А
IT25F	SPRING CLAMPING & MECHANICAL FIXING	0,7	В
IT25XSS	THIN STRUCTURE CLAMPING	0,7	С
IT25XF	METAL BARREL CLAMPING	0,7	D
IT25XAM	ROUND SHAPED EARTHING FIXING	0,7	E

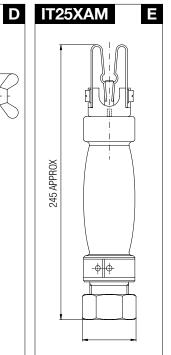
Reference details















Installation: hazardous areas - Zone 1 / 2 (Gases)

Classification: Group II - Category 2G



























REFERENCE STANDARDS

CM2001 ELECTRONIC CVCTEM

SM2001 ELECTRONIC SYSTEM	
Directive 2014/34/EU	
EXECUTION	(© 2 G) Ex db A or B or B+H2 T6T3 (© 2 G) Ex db [ia/ib A or B or C Ga] A or B or B+H2 T6 (© 2 D) Ex tb C T85°CT200°C (© 2 D) Ex tb [ia Da/ib] C T85°C
RULES OF COMPLIANCE	EN/IEC 60079-0; EN/IEC 60079-1; EN/IEC 60079-11; EN/IEC 60079-31
EC Type-Examination Certificate	INERIS 13 ATEX 0058X
PROTECTION DEGREE	IP66
AMBIENT TEMPERATURE	-60°C ÷ +80°C
OTHER AVAILABLE CERTIFICATES	Component: INERIS 13 ATEX 9022U
	IECEx: IECEx INE 13_0078X
	Component: IECEx INE 13_0079U
	INMETRO: CEPEL 12.2138
	EAC: TC RU C-IT.ГБ08.В.01324
	RINA: ELE18111CS_003
	RUSSIAN MARINE CERTIFICATE (RMRS): 19.02551.280
	NEC 505: UL 20141125-E344596 - Type rating NEMA 1, 12, 4 and 4X
	KC: 16-KA4BO-(from 119X to 0141X) KC (component): 16-KA4BO-(from 0063U to 0084U)

SM2001EEXDIIC ELECTRONIC SYSTEM

SINIZUU IEEADIIG ELEGI KUNIG STSTEM						
Directive 2014/34/EU						
EXECUTION	 ⊗ II 2 G Ex db IIC T6T3 ⊗ II 2 G Ex db [ia/ib/ic IIA or IIB or IIC Ga/Gc] IIC T6T3 ⊗ II 2 D Ex tb IIIC T85°CT200°C ⊗ II 2 D Ex tb [ia Da/ib/ic Dc] IIIC T85°CT200°C 					
RULES OF COMPLIANCE	EN/IEC 60079-0; EN/IEC 60079-1; EN/IEC 60079-11; EN/IEC 60079-31;					
EC Type-Examination Certificate	INERIS 13 ATEX 0059X					
PROTECTION DEGREE	IP66					
AMBIENT TEMPERATURE	-60°C ÷ +80°C					
OTHER AVAILABLE CERTIFICATES	Component: INERIS 13 ATEX 9023U					
	IECEx: IECEx INE 13.0080X					
	Component: IECEx INE 13.0081U					
	INMETRO: CEPEL 12.2136					
	EAC: TC RU C-IT.F508.B.01468 (-60°C ÷ +60°C)					
	RUSSIAN MARINE CERTIFICATE (RMRS): 13.03524.315					
	CCOE-PESO: P405708/9					

Mechanical characteristics

Body	marine grade copper free aluminum light alloy
Cover	marine grade copper free aluminum light alloy
Screws	stainless steel
Internal plate	hot dip galvanized steel
External Painting	epoxy powders RAL-9006 Grey coloured
Hinges	casted on enclosure's body and cover (SM2021F)
Internal plate External Painting	hot dip galvanized steel epoxy powders RAL-9006 Grey coloured casted on enclosure's body and cover



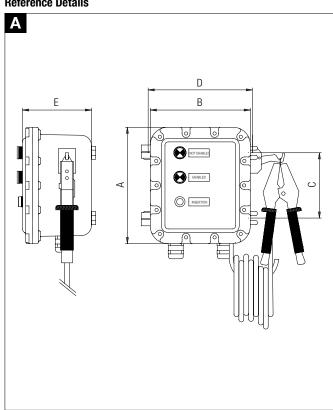


CCOE-PESO: P405708/10

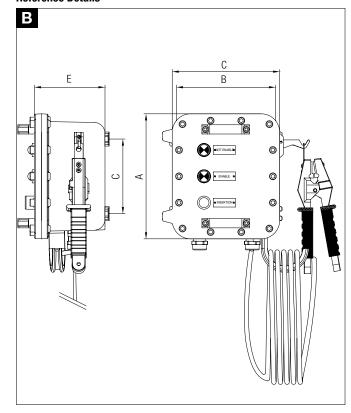
Technical Features

CODE	A [mm]	B [mm]	C [mm]	D [mm]	E [mm]	WEIGHT [Kg]	DETAIL
SM2021F	285	245	160	276	169	12	А
SM2021IIC	285	245	169	226	170	13	В

Reference Details



Reference Details



APPLICATIONS

They are used to control grounding continuity during thanks loading and unloading operations.

Thanks normally arrive electrostatically loaded, and an imperfect earthing might cause fire originated by a spark in presence of gas.

The earthing control system is composed of a marine grade copper free aluminium enclosure, as above described, inside fitted with the earthing control electronic circuit SM-2001, which is normally set at 20 ohm, and authorize thanks loading/unloading when resistance is less than 20 ohm.

An intrinsically safety barrier placed inside the equipment and connected via the included cable clamp kit to the electronic system allows the on and only verification of the correct / perfect ground connection of the tank.

The tank ground connection is to made only with proper grounding clamp series IT (not included).

Enclosure is provided with: NOT AVAILABLE red light – AVAILABLE green light - INSERTION push button.

Red electronic system SM.. pilot light remain lit till grounding clamp IT series (not included) is perfect connected to vehicle's earthing bar. Insertion push button is pressed for at least 2sec.

If the resistance measured by electronic circuit is less than 20ohm, SM electronic system allows for loading and unloading operations. Earthing clamp for verification is normally complete with 8m of cable.

FOR GROUNDING TANKS CONNECTIONS, PLEASE USE EARTHING CLAMPS IT.. SERIES SHOWED ON PREVIOUS BULLETIN

REMARK:





Installation: hazardous areas - Zone 1 / 2 (Gases) - Zone 21 / 22 (Dusts)

Classification: Group II - Category 2G 2D















REFERENCE STANDARDS

ACOUSTIC SIGNALERS ETH9...

AUGUSTIO GIGHALLIIG ETTIS	
Directive 2014/34/EU	
EXECUTION	© II 2 G Ex d IIC T6 Gb © II 2 D Ex tb IIIC T85°C Db
RULES OF COMPLIANCE	EN/IEC 60079-0; EN/IEC 60079-1; EN/IEC 60079-31
EC Type-Examination Certificate	INERIS 15 ATEX 0011X
PROTECTION DEGREE	IP66
AMBIENT TEMPERATURE	-60°C ÷ +60°C
OTHER AVAILABLE CERTIFICATES	IECEx: IECEx INE 15_0012X
	EAC: TC RU C-IT.ГБ08.В.01324
	RUSSIAN MARINE CERTIFICATE (RMRS): 19.02551.280

MULTI-TONE ELECTRONIC SIREN EFST

MOETI TONE ELECTRONIO GITEN EL GI					
Directive 2014/34/EU					
EXECUTION	II 2 G Ex db IIC T6 II 2 D Ex tb IIIC T85°C				
RULES OF COMPLIANCE	EN/IEC 60079-0; EN/IEC 60079-1; EN/IEC 60079-31				
EC Type-Examination Certificate	EXA 14 ATEX 0045				
PROTECTION DEGREE	IP66				
AMBIENT TEMPERATURE	-60°C +60°C				
OTHER AVAILABLE CERTIFICATES	IECEx: IECEx EXA 14.0002				
	EAC: TC RU C-IT.F508.B.01324 (-60°C ÷ +60°C)				
	RUSSIAN MARINE CERTIFICATE (RMRS): 19.02551.280				

Mechanical characteristics

Body	marine grade copper free aluminum light alloy
Cover	marine grade copper free aluminum light alloy
Screws	stainless steel







On Request Accessories:

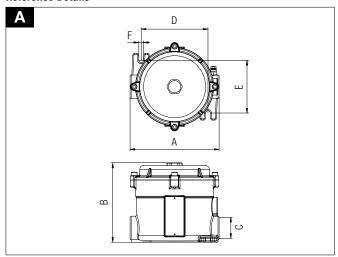
- External epoxy painting (any colours)
- Threaded cable entry different than standard

Technical Features

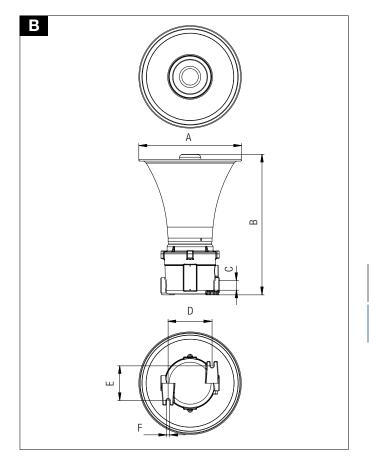
CODE	A [mm]	B [mm]	ØC [mm	D [mm]	E [mm]	F [mm]	TEMPERATURE CLASS (GAS)	TEMPERATURE CLASS (DUSTS)	WEIGHT [Kg]	DETAIL
ETH9	160	143	NPT 3/4"	120	95	9	Т6	T85°C	2	Α
EFST	280	383	NPT 3/4"	120	95	9	Т6	T85°C	2,6	В

ТҮРЕ	VOLTAGE	CONSUMPITION	DUTY	SOUND INTENSITY [db]
ETH9#012AC	12V - 50/60Hz	13VA	CONTINUOUS	80
ETH9#024AC	24V - 50/60Hz	13VA	CONTINUOUS	80
ETH9#110AC	110V - 50/60Hz	13VA	CONTINUOUS	80
ETH9#230AC	230V - 50/60Hz	13VA	CONTINUOUS	80
ETH9#012DC	12V - DC	8VA	CONTINUOUS	80
ETH9#024DC	24V - DC	8VA	CONTINUOUS	80
ETH9#110DC	110V - DC	8VA	CONTINUOUS	80
EFST7-12/24VAC/DC	12/24V DC - AC 50/60Hz	10W - 710mA	CONTINUOUS	100
EFST7-110-230VAC	110-230V - 50/60Hz	10W - 710mA	CONTINUOUS	100

Reference Details




EFST MULTI-TONE ELECTRONIC SIREN - SOUND FEATURES		
LEVEL	100 db @ 1m	
FREQUENCY 440 ÷ 1600 Hz		
AVAILABLE MODULATIONS	5	
1 - TWO TONE	400 Hz / 0,1 sec 554 Hz / 0,1 sec.	
2 - YELP	750 Hz / 2 sec. ON - 2 sec. OFF	
3 - WAIL	400÷800 Hz / 2.5 sec. UP - 2.5 sec. DOWN	
4 - PULSED	554 Hz / 1 sec. ON - 1 sec. OFF	
5 - FIX TONE	554 Hz	



REMARK:





Installation: hazardous areas - Zone 1 / 2 (Gases) Zone 21 / 22 (Dusts) Safe Areas Classification: Group II - Category 2G 2D













REFERENCE STANDARDS

FLAME PROOF ELECTRIC RADIATORS - READ (SWITCH)		
EXECUTION	© II 2 G Ex d IIC T6 Gb © II 2 D Ex tb IIIC T85°C Db	
RULES OF COMPLIANCE	EN/IEC 60079-0; EN/IEC 60079-1; EN/IEC 60079-31	
EC Type-Examination Certificate	INERIS 04 ATEX 0076X	
PROTECTION DEGREE	IP66	
AMBIENT TEMPERATURE	-60°C ÷ +60°C	
OTHER AVAILABLE CERTIFICATES	IECEx: IECEx INE 11.0033X	
	INMETRO: CEPEL 13.2255X	
	EAC: TC RU C-IT.ГБ08.В.01324	

FLAME PROOF ELECTRIC RADIATORS - READ (HEATER)		
EXECUTION	II 2 G Ex d IIC T4, T3, T2, T1 Gb	
RULES OF COMPLIANCE	EN/IEC 60079-0; EN/IEC 60079-1;	
EC Type-Examination Certificate	CESI 03 ATEX 082X	
PROTECTION DEGREE	IP66	
AMBIENT TEMPERATURE	-60°C ÷ +60°C	
OTHER AVAILABLE CERTIFICATES	IECEx: IECEx INE 11.0013X	
	INMETRO: NCC 13.02431 X	
	EAC: TC RU C-IT.ГБ05.В.00189	

INDUSTRIAL ELECTRIC HEATER - RERAC			
EXECUTION	INDUSTRIAL WEATHERPROOF		
RULES OF COMPLIANCE	CEI / EN 60598-1		
EC Type-Examination Certificate	-		
PROTECTION DEGREE	IP20 (RERAC-L) IP44/IP55 (RERAC / RERAC-C)		
AMBIENT TEMPERATURE	-		
OTHER AVAILABLE CERTIFICATES	-		





Mechanical characteristics READ

Control box	marine grade copper free aluminum light alloy
Heating unit	stamped and welded steel sheets
Control box painting	epoxy powders grey RAL-9006 colour
Heating unit painting	epoxy powders grey RAL-7035 colour

Mechanical characteristics RERAC

Box	welded steel 8/10mm th.	
front upper and inferior surfaces	steel sheet 15/10mm th. with oblong holes	
Painting	ivory RAL-1015 colour	

On Request Accessories:

- Different supply from standard
- Protection degree IP40 (RERAC...)

С

С

1800

Technical Features

CODE	A [mm]	B [mm]	C [mm]	D [mm]	E [mm]	WEIGHT [Kg]	DETAIL
READ1000W	640	510	600	675	165	39	А
READ2000W	1140	1010	600	675	165	74	A
RERAC21000	520	715	490	695	133	11	В
RERAC31500	520	715	490	695	133	11,05	В
RERAC42000	520	715	490	695	133	12	В
RERACC2500	315	700	288	680	108	6,6	В
RERACC2800	315	700	288	680	108	6,9	В
RERACC3750	315	700	288	680	108	7,2	В
RERACL1900	1060	395	1040	375	107	9,1	С
RERACL21800	1060	395	1040	375	107	9,6	С

CODE TENSION		POWER [W]	DETAIL
READ1000W	230V - 50/60Hz	1000	A
READ2000W	230V - 50/60Hz	2000	A

CODE **TENSION** DETAIL RERAC21000 230V - 50/60Hz 500 1000 В RERAC31500 230V - 50/60Hz 1000 1500 В RERAC42000 230V - 50/60Hz 1000 2000 В RERACC2500 230V - 50/60Hz 250 500 R RERACC2800 230V - 50/60Hz 550 800 В RERACC3750 230V - 50/60Hz 500 750 В

900

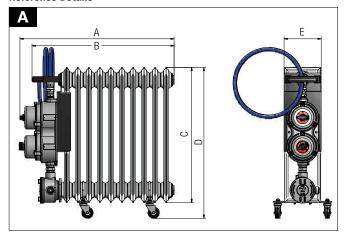
900

230V - 50/60Hz

230V - 50/60Hz

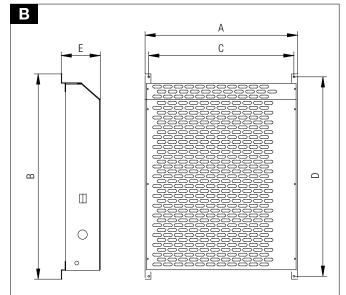
POWER LEVELS [W]

Reference Details

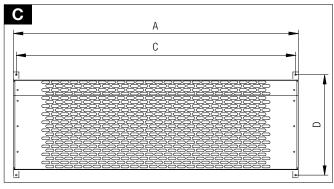


RERACL21800 Reference Details

RERACL1900



Reference Details



CONSTRUCTION FEATURES:

Electric heater, oil field, movable on pivoting wheels or to be fixed by special supports on the floor or to the wall.

Two electric armoured resistances unit provided with incorporated thermal circuit breaker located inside one.

Resistance thermal exchange: 2W/sqcm

Control gear box containing a three positions change over swich: 0 - 50% - 100% power.

 $\label{thm:cable} \mbox{Adjustable thermostat. Certified cable gland for a feeding armoured 2 Mt. cable 3x2.5sqmm$

Heating system is composed with a group of finned armoured electric resistance, electrically connected to have two heating levels (only RERAC...).

REMARK:

Due to the development of the national and international specifications and of the technology, the above technical characteristics showed on this bulletin can be considered as binding on our confirmation only.





Installation: safe area **Classification**: IP55

② (€

REFERENCE STANDARDS

NEFENERUE STANDANDS		
ELECTRICAL PANEL		
CEI / IEC		
EXECUTION	INDUSTRIAL WATERPROOF	
RULES OF COMPLIANCE	-40°C ÷ +70°C	
PROTECTION DEGREE	IP55	
CERTIFICATE REF.	-	
RULES OF COMPLIANCE	CEI EN 60439-1 (CEI 17-13/1) CEI EN 90529	

Mechanical characteristics

Framework And Panel	15-20/10 thik sheet steel with galvanic or sendzimir treatment
Glass (On Request)	tempered glass (5mm thickness) complete with silicon rubber gasket
Screws	stainless steel

Mechanical characteristics RERAC

Maximum rating	600A
Inslutating voltage	690V
Test voltage	50Hz 2500V for 1 minute
Frequency	50/60Hz
Short circuit withstand strenght on plate	Max 35 kA for 1 minute
Distribution bars	lpk=73,5 kA peak








On Request Accessories:

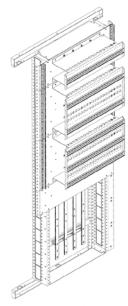
- Other degree protection level
- \bullet Stainless steel AISI316L framework and interior panel

WEATHERPROOF CONTROL PANELS

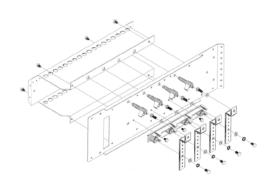
Weatherproof sheet steel or stainless steel 304/316 control panel, interchangeable plate version

Flexibility





The system is designed so that the standard type (circuit breakers) can be integrated with other types (contactors) with no need to adapt other (different) structures to the primary system to support the different types.



Safety



The control panel has been designed so that no live part can come into contact with the operator's body even with the main door open, according to the degree of protection IP XX B of standard IEC 529.

Interchangeability



In case of breakdown the plates (the system's main characteristic) can be easily replaced with new ones of the same type with a very simple operation.

The plates can be prepared by Nuova ASP, wired or already fitted and shipped to destination.

REMARK:

Due to the development of the national and international specifications and of the technology, the above technical characteristics showed on this bulletin can be considered as binding on our confirmation only.