



Product		Installation in Zone			Series	Page	WebCode			
		0	1	2	20	21	22			
General										
Applications									197	
Grounding Monitoring Devices and Systems										
Ground Monitoring Device made of Aluminium			•	•		•	•	8485	203	8485A
Ground Monitoring Device made of Polyester Resin			•	•		•	•	8146	198	8146H
Ground Monitoring Device made of Stainless Steel			•	•		•	•	8150	200	8150G
Switching Repeater										
Switching Repeater	NEW			•			•	9170	208	9170B
Accessories and Spare Parts										
Accessories and Spare Parts Series 8146, 8150									202	
Accessories and Spare Parts Series 8485									205	
Dimensional Drawings										
Grounding Monitoring Devices Series 8146, 8150, 8485									206	

For additional products and information please refer to r-stahl.com

### **Applications**



#### Applications of Grounding Systems and Grounding Monitoring Devices Applications Product type Tank wagons Road tanker IBCs Big Bag Ambient conditions Drums Tank container 8485/111-42 -55 ... +60 °C 8146/5075 8146/5-V73 -20 ... +55 °C 8150/5-V75 -20 ... +55 °C

<sup>\*</sup> Tanker grounding without object recognition this.



- · Continuous monitoring of correct grounding
- · Robust design
- Plastic enclosure (IP66)
- Potential-free change-over contact for signalling to the process control system and external control devices
- Insulated point of suspension
- For use up to SIL 2 (IEC 61508)

#### WebCode 8146H



The ground monitoring device ensures that tank containers, drums, road tankers, rail cars and IBCs are correctly electrostatically grounded during the loading of flammable liquids and powder.

The device provides a conductive connection to the ground and monitors in parallel the quality of the electrostatic grounding.

This guarantees that the electrostatic charge remains at a safe level and that no explosion hazard is generated by uncontrolled energy discharge.

	ATE	ATEX / IECEx					
Zone	0	1	2	20	21	22	
Ex interface		•	•		•	•	
Installation in		•	•		•	•	

Selection Table							
Product Description		Grounding monitoring device					
Nominal voltage range AC	Nominal voltage range DC	Limit contact	SIL	Product Type	Art. No.	PS	Weight kg
96 – 253 V	-	changeover contact	2	8146/5075	136216 🔺	54	5.800
-	18 – 31.2 V	changeover contact	-	8146/5-V73	273441	54	5.800

Technical Data		
Variant	8146/5075	8146/5-V73
Explosion Protection		
IECEx gas explosion protection	Ex db eb [ia Ga] IIC T4 Gb	Ex db eb [ia Ga] IIC T4 Gb
IECEx dust explosion protection	Ex tb [ia Da] IIIC T80 °C Db	Ex tb [ia Da] IIIC T80 °C Db
ATEX gas explosion protection		
ATEX dust explosion protection		
EAC gas explosion protection	☐ 1Ex d e [ia Ga] IIC T4 Gb X	☑ 1Ex d e [ia Ga] IIC T4 Gb X
EAC dust explosion protection	E Ex tb IIIC T80 °C Db X	
Certificates	ATEX (PTB), Brazil (ULB), EAC (LPE), IECEx (PTB), SIL (exida)	ATEX (PTB), Brazil (ULB), EAC (LPE), IECEx (PTB)
Safety Data		
Safety-related maximum voltage	253 V	253 V
Electrical Data		
Frequency range	48 – 62 Hz	

# **Ground Monitoring Device**Series 8146 made of Polyester Resin



/ariant	8146/5075	8146/5-V73
Auxiliary Power		
Nominal current	27 mA	100 mA
Power consumption	3 W	3 W
Output		
Output min. load	12 V / 100 μA	1 V / 100 μA
Output max. load DC	250 V / 2 A	125 V / 1 A
Output max. load AC	250 V / 4 A	125 V / 1 A
Ambient Conditions		
Ambient temperature	-20 °C +55 °C	-20 °C +55 °C
Storage temperature	-40 °C +80 °C	-40 °C +80 °C
Mechanical Data		
Degree of protection (IP)	IP66	IP66
Enclosure material	Glass fibre reinforced polyester resin	Glass fibre reinforced polyester resin
	000	
Accessories and spare parts see pag	le 202	





- · Continuous monitoring of correct grounding
- · Robust design
- · Weather-protected stainless steal enclosure (IP66)
- Potential-free change-over contact for signalling to the process control system and external control devices
- Insulated point of suspension
- For use up to SIL 2 (IEC 61508)

#### WebCode 8150G



The ground monitoring device ensures that tank containers, drums, road tankers, rail cars and IBCs are correctly electrostatically grounded during the loading of flammable liquids.

The device provides a conductive connection to the ground and monitors in parallel the quality of the electrostatic grounding.

This guarantees that the electrostatic charge remains at a safe level and that no explosion hazard is generated by uncontrolled energy discharge.

	ATE	X / IE	CEx			
Zone	0	1	2	20	21	22
Ex interface		•	•		•	•
Installation in		•	•		•	•

Selection Table				
Product Description	Grounding monitoring device			
Enclosure material	Product Type	Art. No.	PS	Weight kg
1.4404 stainless steel	8150/5-V75	256498 🔺	54	6.580

Technical Data	
Explosion Protection	
IECEx gas explosion protection	Ex db eb [ia Ga] IIC T4 Gb
IECEx dust explosion protection	Ex tb [ia Da] IIIC T80 °C Db
ATEX gas explosion protection	
ATEX dust explosion protection	
EAC gas explosion protection	☐ 1Ex d e [ia Ga] IIC T4 Gb X
EAC dust explosion protection	⊞ Ex tb IIIC T80 °C Db X
Certificates	ATEX (PTB), Brazil (ULB), EAC (LPE), IECEx (PTB), India (PESO), SIL (exida), Taiwan (ITRI)
Safety Data	
Safety-related maximum voltage	253 V
Functional Safety	
SIL	2
Electrical Data	
Frequency range	48 – 62 Hz

### **Ground Monitoring Device**Series 8150 made of Stainless Steel



uxiliary Power	
ominal voltage range AC	96 – 253 V
ominal current	27 mA
ower consumption	3 W
utput	
mit contact	changeover contact
utput min. load	12 V / 100 μA
utput max. load AC	250 V / 4 A
utput max. load DC	250 V / 2 A
mbient Conditions	
mbient temperature	-20 °C +55 °C
torage temperature	-40 °C +80 °C
echanical Data	
egree of protection (IP)	IP66
ccessories and spare parts see pag	ge 202

Accessories				
Figure	Description	Art. No.	PS	Weight kg
Grounding clamp with	cable			
	10 m oil and petrol resistant cable with robust ergonomic grounding clamp of stainless steel and fast-action plug	247673	Z2	2.900
Grounding clamp with	spiral cable			
	10 m oil and petrol resistant spiral cable with robust ergonomic grounding clamp of stainless steel and fast-action plug	247674	Z2	4.000
	5 m oil and petrol resistant spiral cable with robust ergonomic grounding clamp of stainless steel and fast-action plug	247672	Z2	1.500
Earth clamp with autor	natic cable winder			
	Automatic winder with 20 m of oil and petrol resistant cable with robust ergonomic grounding clamp of stainless steel, and fast-action plug, aluminium enclosure, protected cable duct with stopper	247671	Z2	14.500
\$	Automatic winder with 12 m of oil and petrol resistant cable with robust ergonomic grounding clamp of stainless steel, and fast-action plug, aluminium enclosure, protected cable duct with stopper	269915	Z2	6.200
	Automatic winder with 9 m of oil and petrol resistant cable with robust ergonomic grounding clamp of stainless steel, and fast-action plug, plastic enclosure	247660	Z2	4.500

Spare Parts				
Figure	Description	Art. No.	PS	Weight kg
Earth clamp with fast-a	ction plug			
and the same of th	Robust ergonomic grounding clamp with 150 mm of cable and fast-action plug Spare part for automatic retractors (247660, 269915 and 247671), regular cables (247673) and spiral cables (247674 and 247672)	247675	E2	0.600

### **Ground Monitoring Device**

Series 8485 made of Aluminium





- Continuous monitoring of correct earthing
- Potential operator errors are prevented thanks to object detection (on truck)
- · Water-jet-proof IP65 aluminium enclosure
- Up to four potential-free change-over contacts for signalling
- Ambient temperature -55 °C to +60 °C
- Auxiliary power: 24 V DC 230 V AC
- · Parameterisation when enclosure is closed

#### WebCode 8485A



The ground monitoring device ensures the electrostatic grounding of road tankers, rail cars and Big Bag (Rev. C) while loading flammable liquids and powder.

The device provides a conductive connection to the ground and monitors in parallel the quality of the electrostatic grounding. This guarantees that the electrostatic charge remains at a safe level and that no explosion hazard is generated by uncontrolled energy discharge.

The following recommendation requires grounding during loading and recommends interrupting loading in case of incorrect grounding:

- CLC/TR 60079-32-1 recommendation for avoiding ignition hazards due to electrostatic charges.
- TRBS 727 rules for avoiding ignition hazards as a result of electrostatic charges.

	ATE	X / IE	CEx			
Zone	0	1	2	20	21	22
Ex interface		•	•		•	•
Installation in		•	•		•	•

Selection Table					
Product Description		Grounding monitoring device			
Figure	Enclosure material	Product Type	Art. No.	PS	Weight kg
	Aluminium	8485/111-42	263091 🛦	54	12.100

Technical Data	
Explosion Protection	
IECEx gas explosion protection	Ex db ib [ib] IIB T4 Gb
IECEx dust explosion protection	Ex ib [ib] tb IIIC T130 °C Db
ATEX gas explosion protection	⑤ II 2 G Ex db ib [ib] IIB T4 Gb
ATEX dust explosion protection	⑤ II 2 D Ex ib [ib] tb IIIC T130 °C Db
EAC gas explosion protection	☐ 1Ex d ib [ib] IIB T4 Gb X
EAC dust explosion protection	☐ Ex ib [ib] tb IIC T130 °C Db
Certificates	ATEX (FTZU), EAC (STV), IECEx (FTZU), India (PESO)

Technical Data	
Safety Data	
Max. voltage U <sub>i</sub> signalling contacts	50 V DC
Max. current I, signalling contact	200 mA
Electrical Data	
Connections	Maximum diameter, single-wire - rigid 2.5 mm² - flexible 2.5 mm² - flexible, cable end sleeves with plastic cover 1.5 mm² - flexible, cable end sleeves without plastic cover 2.5 mm²
Operating mode selection	Road tanker, rail car and Big Bag recognition Selection via DIP switch
Frequency range	47 – 63 Hz
Auxiliary Power	
Nominal voltage range AC	20 – 230 V
Nominal voltage range DC	20 – 300 V
Nominal current	50 mA
Power consumption	10 VA
Output	
Limit contact	up to 4 changeover contact
Output min. load	10 V DC / 100 mA
Output max. load AC	230 V AC / 3 A
Output max. load DC	230 V DC / 0.25 A, 40 V DC/3 A
Ambient Conditions	
Ambient temperature	-55 °C +60 °C
Storage temperature	-55 °C +60 °C
Mechanical Data	
Degree of protection (IP)	IP65
Enclosure version	Flameproof enclosure (Ex d)
Cable diameter range of cable glands	6.1 – 11.7 mm
Dimensional Drawings see page 206	

# Accessories and Spare Parts Series 8485

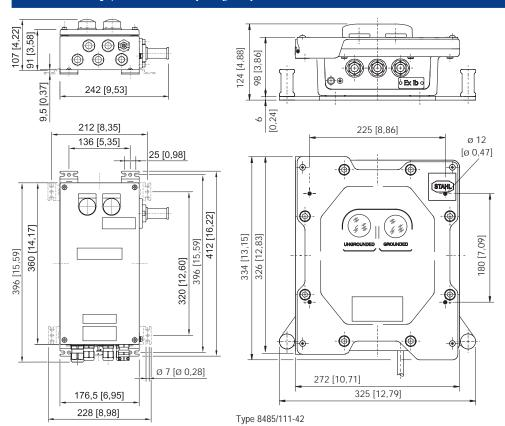


Accessories				
Figure	Description	Art. No.	PS	Weight kg
Earth clamp with spiral	cable			
	10 m ÖLFLEX with cable gland for 8485/111-42 Rev. C Clamp made of stainless steel 1.4301 Ambient temperature: -30 +60 °C	263025	Z2	4.000
Earth clamp with cable				
	10 m ÖLFLEX with cable gland for 8485/111-42 Rev. C Clamp made of stainless steel 1.4301 Ambient temperature: -40 +60 °C	263023	<b>Z</b> 2	2.900
	10 m SIHF-J with cable gland for 8485/111-42 Rev. C Clamp made of stainless steel 1.4301 Ambient temperature: -55 +60 °C	263024	<b>Z</b> 2	2.900
Earth clamp with autor	natic cable winder			
	Automatic winder with 20 m of oil and petrol resistant cable with robust ergonomic grounding clamp of stainless steel, and fast-action plug, aluminium enclosure, protected cable duct with stopper	247671	Z2	14.500
\$	Automatic winder with 12 m of oil and petrol resistant cable with robust ergonomic grounding clamp of stainless steel, and fast-action plug, aluminium enclosure, protected cable duct with stopper	269915	<b>Z</b> 2	6.200
	Automatic winder with 9 m of oil and petrol resistant cable with robust ergonomic grounding clamp of stainless steel, and fast-action plug, plastic enclosure	247660	Z2	4.500
Configuration set				
	Configuration set for Rev. C devices consisting of infrared adapter with USB port and USB stick with configuration software	263097	Z2	1.000

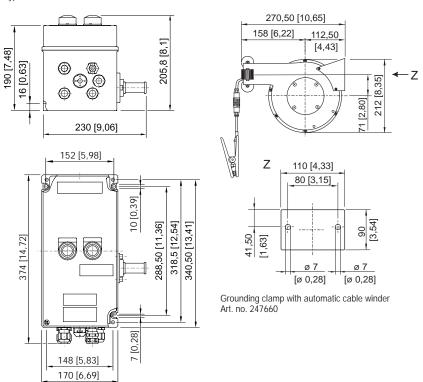
Spare Parts				
Figure	Description	Art. No.	PS	Weight kg
Earth clamp with fast-a	ction plug			
and the second	Robust ergonomic grounding clamp with 150 mm of cable and fast-action plug Spare part for automatic retractors (247660, 269915 and 247671), regular cables (247673) and spiral cables (247674 and 247672)	247675	E2	0.600

### STAHL

#### Dimensional Drawings (All Dimensions in mm [inches]) – Subject to Alterations



Type 8150/5-V75

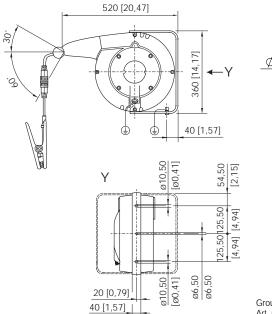


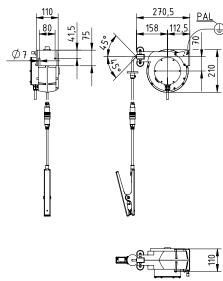
Type 8146/5075, 8146/5-V73

206

# Grounding Monitoring Devices Series 8146, 8150, 8485







Grounding clamp with automatic cable winder Art. no. 269915

Grounding clamp with automatic cable winder Art. no. 247671







- Controlled electrostatic grounding of extremely versatile objects
- One potential-free change-over contact per channel for signalling to the distributed control system or external signalling devices
- · Compact dual-channel device
- 24 V DC supply
- · LED status indicator

#### WebCode 9170B



The device ensures electrostatic grounding of objects and automatically detects defective or interrupted earth connections in the system and disconnects the process. This guarantees that an electrostatic charge remains at a safe level and that there is no risk of explosion caused by the uncontrolled discharge of this energy.

	ATE	X / IE	CEx			
Zone	0	1	2	20	21	22
Ex interface	•	•	•	•	•	•
Installation in			•			•

	NE(	<b>505</b> s I		NEC	506	
Zone	0	1	2	20	21	22
Ex interface	•					
Installation in			•			

	<b>NEC</b> Clas	<b>500</b> s I	Clas	s II	Clas	s III
Division	1	2	1	2	1	2
Ex interface	•		•		•	
Installation in		•				

Selection Table					
Number of channels	2				
Auxiliary power	Output per channel	Product Type	Art. No.	PS	Weight kg
24 V DC	1 change over - signal relay	9170/21-30-10s	169318	54	0.175

Technical Data	
Explosion Protection	
IECEx gas explosion protection	Ex nA nC [ia Ga] IIC T4 Gc
IECEx dust explosion protection	[Ex ia Da] IIIC
ATEX gas explosion protection	
ATEX dust explosion protection	
EAC gas explosion protection	☐ 2Ex nA nC [ia Ga] IIC T4 Gc X
EAC dust explosion protection	
Certificates	ATEX (BVS), Brazil (ULB), Canada (FM), EAC (STV), IECEx (BVS), India (PESO), Korea (KGS), USA (FM)
Ship approval	CCS, DNVGL
Installation	Zone 2, Zone 22
Further information	see respective certificate and operating instructions
Safety Data	
Maximum voltage U <sub>o</sub>	9.6 V
Maximum current I <sub>o</sub>	10 mA
Maximum power P <sub>o</sub>	24 mW
Safety-related maximum voltage	253 V
Electrical Data	
Signal types	Digital input



Electrical Data		
LFD relay	No	
Input		
Resistor for ON	≤ 20 kΩ	
Resistor for OFF	≥ 50 kΩ	
Ambient Conditions		
Ambient temperature	-20 °C +70 °C (Single device) -20 °C +60 °C (Group assembly)	
Storage temperature	-40 °C +80 °C	
Mounting / Installation		
Mounting type	NS35/15, NS35/7.5 DIN rail	
Accessories and spare parts see page 7	4	